



license

SA684892000

cell

480.708.0802

email

eddie@eddielack.com

website

www.eddielack.com

instagram

eeddielack31

twitter

eeddielack

youtube

eddie lack luxury real estate

office

6900 E Camelback Rd. #860 Scottsdale, AZ 85251

About Me

- -Eddie Lack, Arizona Realtor®
- -Retired NHL Goalie + Award Winning Real Estate Agent
- -America One Brokerage

I am originally from Sweden, where I started my passion of playing hockey. I played professional goalie for over ten years, and 6 of them I played for the NHL. In 2018 I retired from hockey, and shortly after, my wife and I moved to Scottsdale, AZ.

I quickly earned my Real Estate license in Arizona and took the same mindset for playing professional hockey into real estate.

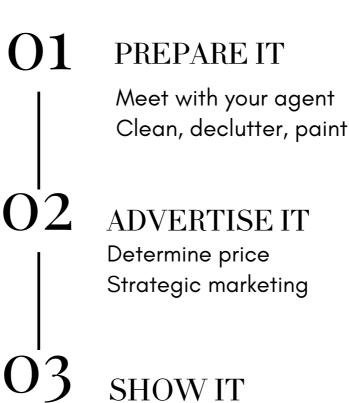
I have a proven track record of success in helping home sellers with a timely and effective sale of their home.

My family and I currently reside in beautiful + sunny Paradise Valley.

"Real Estate is more than a career to me, it is my passion.

Helping people with the sale of their home is such an honor and a pleasure for me."

Let's break the home selling process down into 4 simple steps:




Negotiate offers
Get under contract

O4 SELLIT

Inspections + appraisals Closing day!

"Buyers decide in the **first 8 seconds** of seeing a home if
they're interested in buying it. Get
out of your car, walk in their
shoes and see what they see
within the first 8 seconds."

- BARBARA CORCORAN



It is so important to make a great first impression once a buyer enters the home for the first time. When a potential buyer walks into a dirty home, they assume that the current owners did not take care of the property.

Most buyers will want a move-in ready property that feels like new. A long list of chores and repairs right when they move in will not be appealing and can be daunting to a potential buyer.

If needed, we contract professional cleaners and stagers to showcase your home in the best possible way.

Use the checklist on the following page to prepare your home for the market.

✓ CREATE A GAME PLAN

	Walk through your home, room by room as if you are a buyer and tak notes on what needs to be done
	Consider having a home inspector come and see if anything needs t be repaired
	Have a yard sale and throw out anything you do not need anymore (this will make packing up to move easier, too!)
✓	REPAIRS TO CONSIDER
	Repaint and clean walls. Using light, neutral shades have been show to be more appealing to potential buyers. In the kitchen paint baseboards, kitchen cabinets, trim, molding
	Landscape. Add some color with flowers and shrubs Keep the lawn mowed and remove weeds
	Upgrade lighting. Swap out old light bulbs with new brighter bulbs Add more lamps and accent lighting to brighten up darker rooms.
	Replace old appliances. When buyers know they don't need to replace appliances for years, they have a much easier time saying "yes to the address"
	Consider renewing floor finishes and replacing old carpets. Flooring is one of the first things a potential buyer will see and can make or break it for them. Cleaning or renewing your floors can result in a great return.
√	CLEAN, CLEAN
	Thoroughly clean the entire home, or hire a professional cleaning company to do this
	Steam clean carpets, if stained consider replacing carpet
	Repair all cracks and holes in walls
	Paint all interior walls a neutral color
	Remove any excess furniture
	Organize closets and remove any clothes not in season to show off the space in closets
	De-clutter: stow away any small appliances, knick knacks,, personal items, etc. Remember, less is more!
	Remove valuable items from home like cash or iewelry

✓ KITCHEN AND BATHROOMS

	Mop and polish floors
	Clean appliances and fixtures
	Clean and organize pantry, throw out any old items and show off the storage space
	Replace old caulking
	Remove all stains from sinks, toilets, showers/tubs
	Keep all toilet seat lids closed
	Stow away your personal soaps, hygiene products, medications, etc
✓	FINISHING TOUCHES
	Switch out any lights that need to be replaced
	Throw in some fresh flowers or plants
	Remove personal photographs and items
	Don't forget to tidy up your closets and storage areas – buyers will be looking there too
	Stow away any pet or kids items
	Light a candle
	Wipe down all surfaces and declutter
√	CURB APPEAL
	Paint the home's exterior, trim, doors, and shutters
	Power wash
	Consider sprucing up the front door with a fresh coat of paint, welcome mat and plants
	Inspect the roof
	Sweep the entryways
	Keep lawn mowed and maintained
	Clean up pet droppings
	Clean the gutters and downspouts
	Open windows, let fresh air in and light a scented candle
	Turn all of the lights, open the blinds

✓ CONSIDER STAGING

Staging a home is a strategic marketing tool used by sellers to help buyers imagine themselves living in your home and fall in love with their property. Staging is more than just putting a new welcome mat in front of the door and getting new throw pillows – when done correctly it can help a home sell for more money in a shorter amount of time.

83% of real estate agents said staging made it easier for a buyer to visualize the property as a future home.

40% of buyers' agents said that home staging had an effect on most buyers' view of the home.

*Statistics from the National Association of Realtors® Research Group, 2019



PROS

- + Staging makes the listing photos look phenomenal, attracting more buyers into the home
- + Staging allows buyers to envision themselves living in your home
- + Staging has been proven to get a higher price in shorter time

CONS

- Staging can take time to set up and take down after selling
- Staging can be costly when hiring a professional stager company
- -If done poorly, staging may not be in the buyers' taste

✓ PRICE IT RIGHT

It's important to thoroughly evaluate the market to determine the market value of your home. Here's why:

- Properties that are priced right from the beginning typically sell for more in the end.
- If you price your home too high, the home will stay on the market longer. The longer a home stays on the market, the less it will be shown.
- Your property attracts the most interest when it is first listed, so it is crucial to price it correctly initially.

why pricing it right is				
asking price	critical	percent of buyers		
+1	5% 10%			
+10%	3	60%		
Market Value		60%		
-10%		75%		
-15%		90%		



✓ PRICE IT RIGHT

Should we price it higher just to see what happens?

Setting a very high price just to "see what we get" is never a good idea. Setting an unreasonably high price usually results in longer time on the market, which does not look good to buyers and will frustrate you. Many sellers ask about the price that Zillow or other real estate websites give for their home. These are not reliable because these sites are only taking into consideration very general demographics. My job is to determine the perfect listing price to get your home sold for the most amount of money, in the shortest amount of time.

PROS AND CONS OF PRICING IT...



below market value

- + The home will receive high interest and a quick sale
- + You may get a multiple offer scenario, which may include offers higher than asking price
- Risk of having to seller at a lower price



at market value

- + No appraisal issues
- + Buyers and agents will recognize a fair price
- + Will appear on more relevant buyer searches



over market value

- + If you have to receive a certain amount for the home
- It will take much longer to sell
- The more days it's on the market, the worse it looks to prospects
- The home may not appraise by the buyer's lender, back to negotiations

What is my home worth?

Determining your home's market value is one very important reason to use a real estate agent. I will do a comparative market analysis (CMA) to help you set the correct listing price. I look at recent sales of comparable homes, similar homes that are under contract, and homes that are listed in the same price range of your home. Then I compare features of the homes including the size, style, number of rooms, age of the home, amenities, condition, lot size and placement, and the location or neighborhood. (Note: the tax appraiser's assessed value of your home has nothing to do with the market price.)

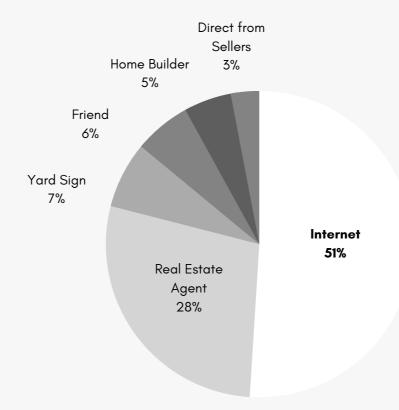
√ STRATEGIC MARKETING

More than likely, the first place potential buyers will see your home is online. This is why we work hard to reach as many buyers as possible online, and strive to make the best impression possible through our online listings.

When it comes to online marketing, many agents will try to convince you that they have some sort of secret weapon to market your home.

The truth is, every agent's listings is syndicated by the MLS to thousands of websites automatically. If a buyer is house shopping, and your house is on the market, it is basically impossible for them to miss it. Typically, the factors that prevent a home from selling are price, the way it is inputted and the way it is displayed in the MLS.





Source: 2021 NAR Home Buyer and Seller Generational Trends

The photos of your home directly influence whether or not a potential buyer will schedule a showing of your home or not. It is crucial that we take high quality, attractive photos of your listing showcasing the best qualities and features of your home. Because of this, we work with the top real estate photographers in the area to capture your home in the very best light. This is a service paid for by me. Never let your agent skimp on professional photos and post photos taken with a cell phone on the MLS.

✓ OUR MARKETING STRATEGY

- List your marketing techniques here
- Displayed on brokerage website
- Displayed on my website
- Coming soon campaigns
- Virtual tours
- Broadcasted to ____ followers across social media platforms
- Facebook marketplace
- Craigslist
- Flyers
- Postcards
- Professional photography (plus drone shots)
- Professional videography
- Open houses
- Yard sign captures





HOW WILL THE SHOWING PROCESS WORK?

We will decide together on how to handle showings. We can set parameters as to the hours and days that showings are allowed, and how to notify you in advance. Homes show best when the homeowner is not present, but if this is not possible, we will work together to create the best experience for the buyer that also fits your lifestyle. Usually we use an electronic lockbox that allows buyers' agents to access your house key. These boxes also notify me any time they are opened, so no one is accessing your home without my knowledge. If you have pets in the home that need to be tended to during showings, we will work out the best way to handle them. Furthermore, I will try to get feedback from each showing and pass that information back to you.



✓ QUICK SHOWING CHECKLIST

Use	this showing checklist to get your home prepared for each showing.
	Remove all clutter and put away any personal items or decorations
	Remove all dishes from the sink and wipe it down
	Stow away any valuable items or take them with you
	Collect any kids or pets toys that are out
	Empty trash
	Clean bathrooms
	Spray air freshener or light a candle
	Fix and declutter exterior walkways

Sell it


√ PREPARING TO CLOSE

Once we're under contract, keep in mind that we still have to clear any contingencies on the contract before we close.

A **contingency** is when there's something that the buyer or seller needs to do for the transaction to go forward.

Some common contingencies are:

- Inspection contingency. If the inspection report shows that the home has issues like a damaged roof or electrical issues, the buyers may ask you to lower the price or repair the issues. If an agreement can not be reached, the buyers may back out.
- **Financing contingency.** This will be on any contract where the buyer needs to obtain a mortgage loan in order to buy your home. This is why buyers will submit a pre-approval letter with their offer, to prove that they have are capable of getting the loan, but there are still some things that need to be done before they get the "clear-to-close" from their lender.
- Appraisal contingency. Typically, the lender requests an appraisal is done to make sure they are paying a fair price for your home. If the appraisal value comes back lower than the price of the home, the buyers will have the ability to walk away from the deal if you don't lower the price. This is why it's so important to price your home right from the get-go.
- **Home sale contingency.** This happens when the buyer is currently trying to sell their own property. This is not as common as the other contingencies, but it does happen.





Should I offer incentives like a home warranty, closing costs, or selling agent bonus?

Incentives are something I like to consider on a case-by-case basis. There are certain circumstances where it may be smart to offer an incentive. Some incentives can be offered from the start. For example, if your home is in an area that doesn't get a lot of traffic, we may offer an incentive to agents to bring us a buyer. Or if you know the appliances are at the end of their lifetime, you may offer a home warranty to help the buyers replace them. Other incentives, like helping with closing costs, are better used during the negotiation process.

What do I need to disclose?

It's smart to disclose any issues right up front. Your buyers will have the right to inspect the home, so it's best they not be hit with bad news after going under contract. If you know of problems with the appliances, plumbing, electric, HVAC, roof, foundation, property lines, or deed, these need to be listed on the Seller's Disclosure. If there are repairs that you can have done before listing, go ahead and take care of those. Anything that cannot be remedied before listing should be considered when setting your list price.

What happens if my home doesn't appraise above the contract price?

It sometimes happens that a home does not appraise at or above the contract price. When this happens, we go back to negotiations to determine if we can save the deal by adjusting both the sales price and the terms of the contract to the satisfaction of both buyer and seller. Usually we are able to work it out and save the deal. You always have the right to refuse to lower the price to meet the appraisal, but it's usually in your best interest to try to work with the buyer to resolve the issue as the next appraisal could result in the same valuation. If you are concerned about the appraisal value, go ahead and have your home appraised before setting the listing price.

How do you negotiate multiple offers?

A multiple-offer scenario is a fun position to be in as a seller. I will help you through the negotiation process to select the right buyer- and that is not always the one with the highest offer. We need to consider how strong the offer is, whether they are offering cash or financing, how much they are financing and what type of loan they are using. How much they are offering to put in escrow and the terms of the inspection process are indications of their commitment to the deal. You may also draw on sentiment: are they buying your home as an investment or a place to raise their family?

How long will it take to sell my home?

The length of time on market will depend upon the market in your area at the time of listing and whether the home is priced realistically. I am always working to get you the highest price in the shortest time possible. On average, a home that is priced right goes under contract in two to three months. If you need to sell fast, that should be reflected in the list price.

Thank you for trusting me with the sale of your property. I am honored to represent you and guide you through the process.

My goal is to ensure that you are comfortable every step of the way.

Have more questions? I'm always available to help! Shoot me a text or give me a call for the quickest response. Helping my clients sell their home for top dollar and with the most ease is what I am passionate about – I'm always here to answer your questions.





Eddie Lack
Arizona Luxury Realtor®
480.708.0802
eddie@eddielack.com
www.eddielack.com

